



# Converting polypropylene into a World of Material & Solutions for over 38 years





## **2 BUSINESS UNITS**

## **TECHNICAL FABRICS**











## PACKAGING SOLUTIONS















## Converting more than 100k MT of PP/PE per year



**Operations in 11 countries** 



**28 different production technologies** 

THRACE GROUP
AT A GLANCE



59% production / 18% sales in Greece



Sales network in 80 countries / Sales in 24 market segments



FY 2016 Group Sales 292 mil € / 2015-2016 CAPEX 57 mil €



1,709 employees



## **PRESENCE**





### TECHNICAL FABRICS BUSINESS UNIT I PRODUCTS BY APPLICATION











**GEOSYNTHETICS** 

CONSTRUCTION

AGRI/HORTICULTURE
AQUACULTURE

LANDSCAPE-GARDENING

**SPORT & LEISURE** 











**MEDICAL & HYGIENE** 

**FILTRATION** 

FURNITURE & BEDDING

AUTOMOTIVE

FIBC / PACKAGING FABRICS



**COMPOSITES** 





FLOOR COVERING



**INDUSTRIAL FABRICS** 



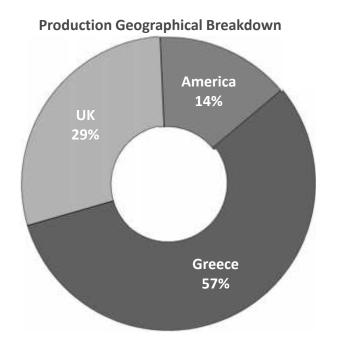
ARNO WEBBINGS/ STRAPS/ ROPES

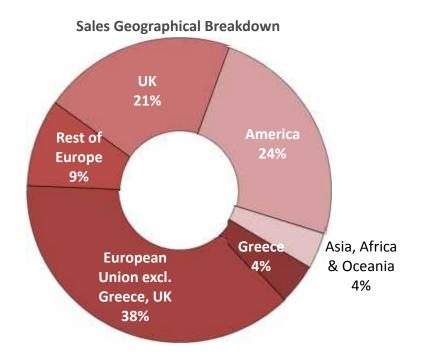


INDUSTRIAL YARNS & FIBERS



#### TECHNICAL FABRICS BUSINESS UNIT I OVERVIEW





- 57% of production in Greece (following the investments of 2015-2016) but only 4% of the sales in Greece.
- Global sales presence but mainly Europe (very much diversified within Europe), and the USA.

#### TECHNICAL FABRICS BUSINESS UNIT | COMPETITION





































#### PACKAGING BUSINESS UNIT | PRODUCTS









**BAGS/FFS FILMS** 

PALLET COVERING/ PACKAGING FILM

CONTAINER LINERS/ CARGO PROTECTION

**FABRICS** 










INJECTION/BUCKETS/ PAILS/CONTAINERS

THERMOFORMING CUPS

EPS CONTAINERS & TRAYS

**CRATES** 









**5 GAL BOTTLES & CAPS** 

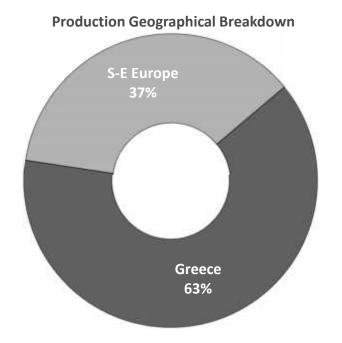
**BAG IN BOX** 

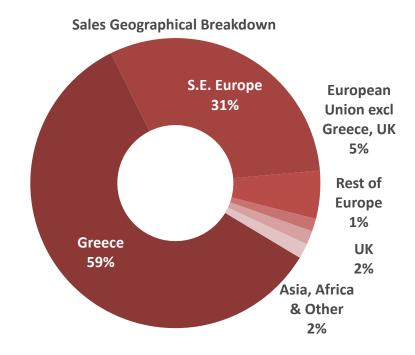
**GARBAGE BAGS** 

**ROPES & TWINES** 



#### PACKAGING BUSINESS UNIT | OVERVIEW





- 63% of production and 59% of the sales in Greece.
- Main markets are Greece and SE Europe (90%).
- Exports are limited to a specific radius (local production is major advantage)

## PACKAGING BUSINESS UNIT I COMPETITION





## **Profitable Growth**

# Market-driven Organic growth

- Increase Capacity
- Geographical expansion
- Focus on two major growth markets:
  - Nonwovens (spunbond & needlepunch)
  - Expand the Rigid Packaging in SE Europe and UK & Ireland

# Value Capture (increase margins)

- Further reduce production cost
- Improvement of Product Mix (shift of sales to the high margin products)
- Development of new high margin products
- Going downstream to the production chain
- Development of Branded Consumer products



## THRACE GROUP | STRATEGY PROGRESS

Market-driven Organic Growth	Cost ('000 Euros)	Capacity ('000 tons)
CAPEX 2015 – 2016	56.742	25.600
Fiber line expansion (for Needle-punch fiber production)	Technical Fabric BU	Greece
Needle-punch line	Technical Fabric BU	Greece
Spundbond line	Technical Fabric BU	Greece
Geogrid line	Technical Fabric BU	Greece
New Creel	Technical Fabric BU	Greece
Monofilament line	Technical Fabric BU	Greece
Extrusion line	Technical Fabric BU	Scotland
Melt-blown line	Technical Fabric BU	Scotland
Thermoforming lines (4)	Packaging BU	Greece
Thermoforming line	Packaging BU	Bulgaria
Injection lines (5)	Packaging BU	Greece
Injection lines (2)	Packaging BU	Bulgaria
Expansion of Greenhouses	Agricultural BU	Greece



## THRACE GROUP | STRATEGY PROGRESS

Market-driven Organic Growth	Cost ('000 Euros)	Capacity ('000 tons)
CAPEX 2017 – 2018	28.800	15.000
Grass yarn line	Technical Fabric BU	Scotland
New Building	Technical Fabric BU	Scotland
Spundbond line	Technical Fabric BU	Scotland
Yarns	Technical Fabric BU	Scotland
Slit-film line	Technical Fabric BU	Scotland
Printing line	Technical Fabric BU	Scotland
Needlepunch line	Technical Fabric BU	USA
Injection lines (4)	Packaging BU	Greece
Injection lines (2)	Packaging BU	Bulgaria

Note: CAPEX for 2017-2018 includes only the CAPEX approved so far (expenditure committed)

## **Additional CAPEX**

Implementation of SAP ERP system to all Group Companies within the next 4 years (total cost 2.5 mil Euros)



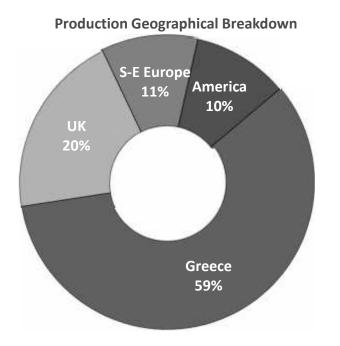
## THRACE GROUP | STRATEGY PROGRESS

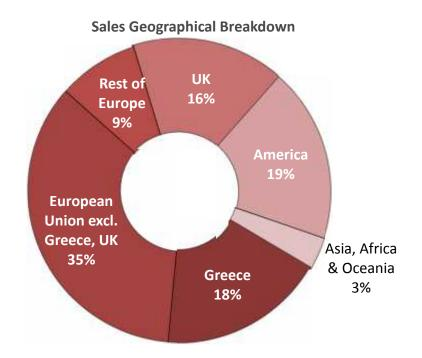
Value Capture (increase margins)		
<b>Further reduce Production Cost</b>	Energy Management: target to reduce kwh/kg by 30%	
	Control cost per man-hour: improve competitiveness	
	Reduce scrap rates	
Improvement of Product Mix	Increase the number of sales people	
	Add new channels to markets where needed	
	Training for the sales people (Kellogg University)	
	Focus on customer insight	
	Each of our product families to be offered together with a service	
Development of new high margin products	Innovation training for product development (Kellogg University)	
	Monitor product development with the Horizons concept	
Going downstream to the	Melt-blown line	
production chain	Hot-melt line	
	MDO line	
Branded Consumer products	OKI DOKI (cups and garbage bags) and TERRA HOME (DIY technical fabrics)	



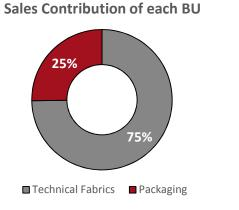


#### FY 2016 IFRS FINANCIAL RESULTS | GROUP PRODUCTION AND REVENUE BREAKDOWN





- 59% of group production in Greece (increased due to the investment plan of 2015 2016 which was focused in Greece. This will be reduced due to the investment plan of 2017 2018 that is focused abroad.
- Strong sales diversification only 18% of sales in Greece.



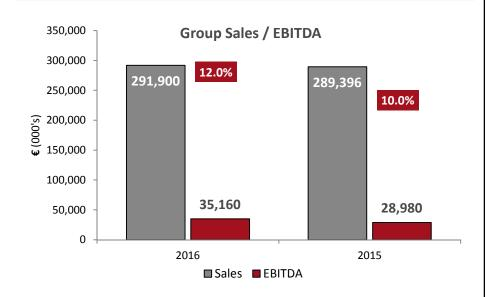


#### FY 2016 IFRS FINANCIAL RESULTS I P&L SUMMARY

<b>P&amp;L</b> (amounts in 000s €)	2016	2015
Turnover	291,900	289,396
Gross Profit	66,403	59,374
EBIT	22,905	19,080
EBITDA	35,160	28,980
EBT	18,327	13,284
EAT&MI	13,384	9,788
Earnings per Share (in €)	0.304	0.2204
Margins (%)	2016	2015
Gross Profit Margin	22.7%	20.5%
EBIT Margin	7.8%	6.6%
EBITDA Margin	12.0%	10.0%
EBT Margin	6.3%	4.6%
EAT&MI Margin	4.6%	3.4%
Cash Flows	2016	2015
Cash Flows from Operations	19.171	19.184
Cash Flows from Investments	-17.466	-24.521
Cash Flows from Financial Activities	4.026	-1.787
Cash & Cash Equivalents	31.080	26.411
FCF	6.123	1.753

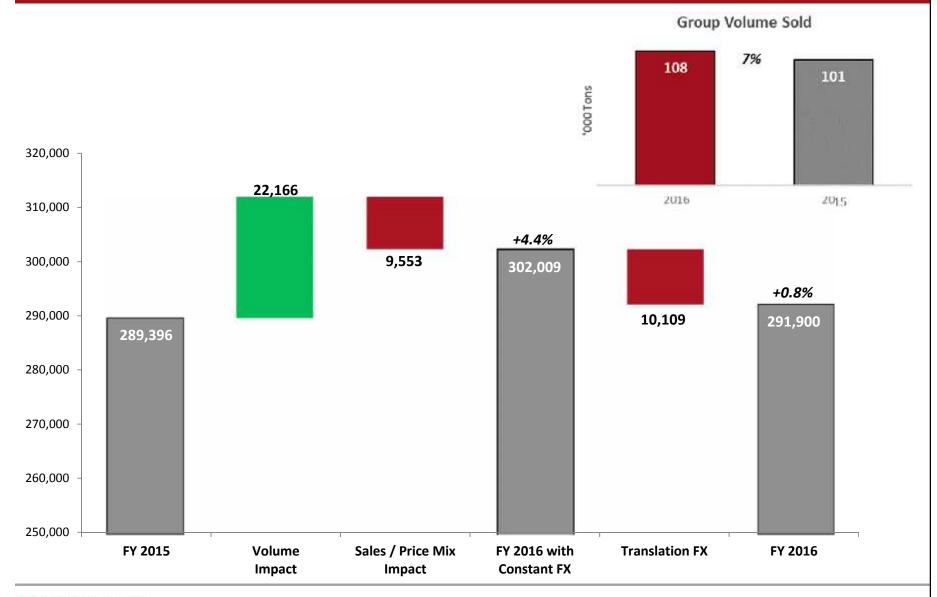
## **Improved Group Financial Performance driven by:**

- Increase of sales volume in both sectors of business activity (Technical Fabrics & Packaging)
- Reduction of raw material prices
- Further containment of the fixed production expenses
- Improvement of the product mix in both sectors of the Group's business



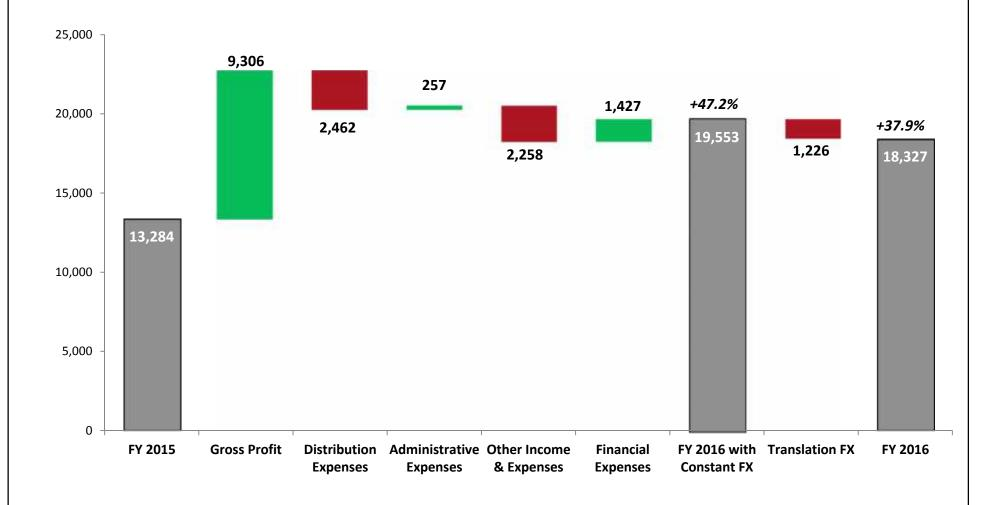


## FY 2016 IFRS FINANCIAL RESULTS | GROUP REVENUE BRIDGE (€ '000)





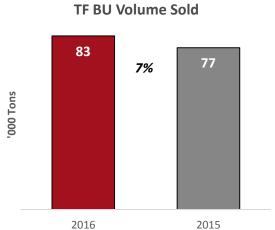
## FY 2016 IFRS FINANCIAL RESULTS I GROUP EBT BRIDGE (€ '000)

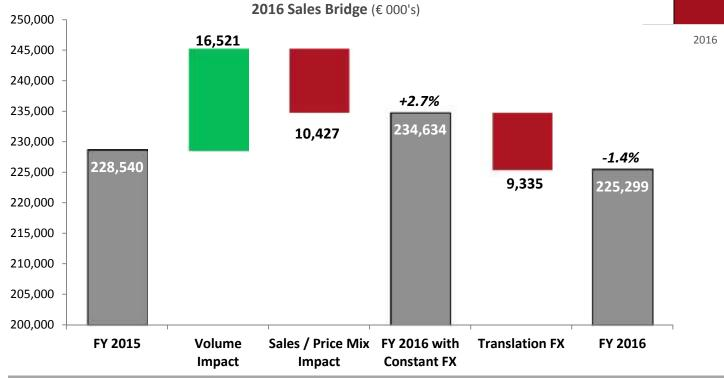




## TECHNICAL FABRICS BUSINESS UNIT I OVERVIEW

<b>Key P &amp; L Items</b> (amounts in €'000)	FY 2016	FY 2015
Sales	225,299	228,540
y-o-y Change %	-1.4%	
EBITDA	22,560	19,746
EBITDA Margin	10.0%	8.6%

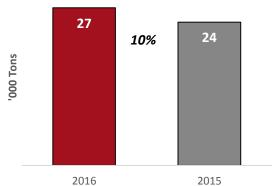




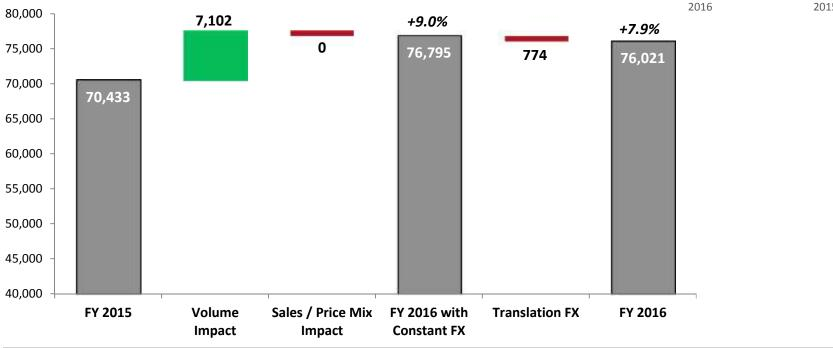
## PACKAGING BUSINESS UNIT I OVERVIEW

<b>Key P &amp; L Items</b> (amounts in €'000)	FY 2016	FY 2015
Sales	76,021	70,433
y-o-y Change %	+7.9%	
EBITDA	12,357	9,018
EBITDA Margin	16.3%	12.8%

## **Packaging BU Volume Sold**



## **2016 Sales Bridge** (€ 000's)



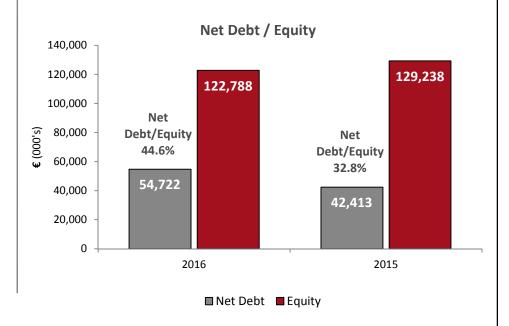


## FY 2016 IFRS FINANCIAL RESULTS I BS SUMMARY

<b>Balance Sheet Items</b>	2016	2015
Non Current Assets	140,522	122,669
Current Assets	148,969	141,862
Total Assets	289,491	264,531
Loans	85,802	68,824
Cash & Cash Equivalents	31,080	26,411
Net Debt	54,722	42,413
Equity	122,788	129,238

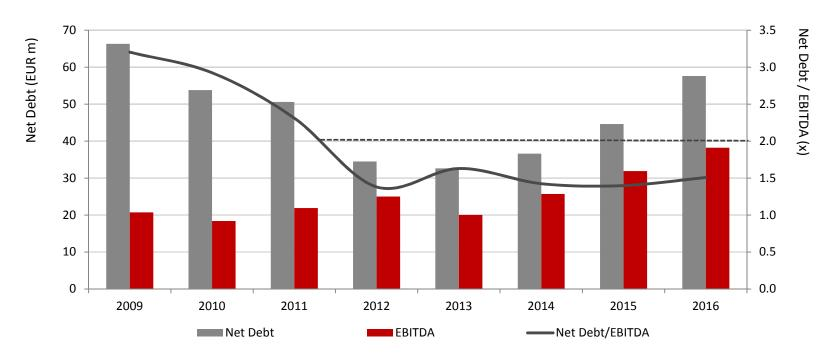
Key Ratios	2016	2015
Net Debt/Sales	18.7%	14.7%
Net Debt/Equity	44.6%	32.8%
EV/EBITDA	4.8	5.3
ROCE	10.6%	10.2%
ROE	11.1%	7.8%
ROIC	10.3%	9.2%
Avg Inventories Days	90	81
Avg Trade Receivables Days	65	67
Avg Suppliers Days	52	48

CAPEX (in mi €)	2016	2015
Technical Fabrics	22.5	18.2
Packaging	7.4	7.0
Agricultural & Other	0	1.6
Total CAPEX	29.9	26.8
CAPEX of Greek Subsidiaries	23.8	18.9
CAPEX of subsidiaries abroad	6.1	7.9

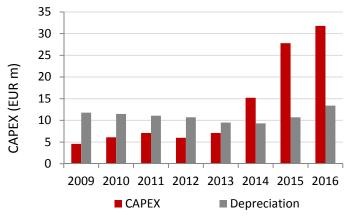




## FY 2016 IFRS FINANCIAL RESULTS I **NET DEBT** (including the JVs)



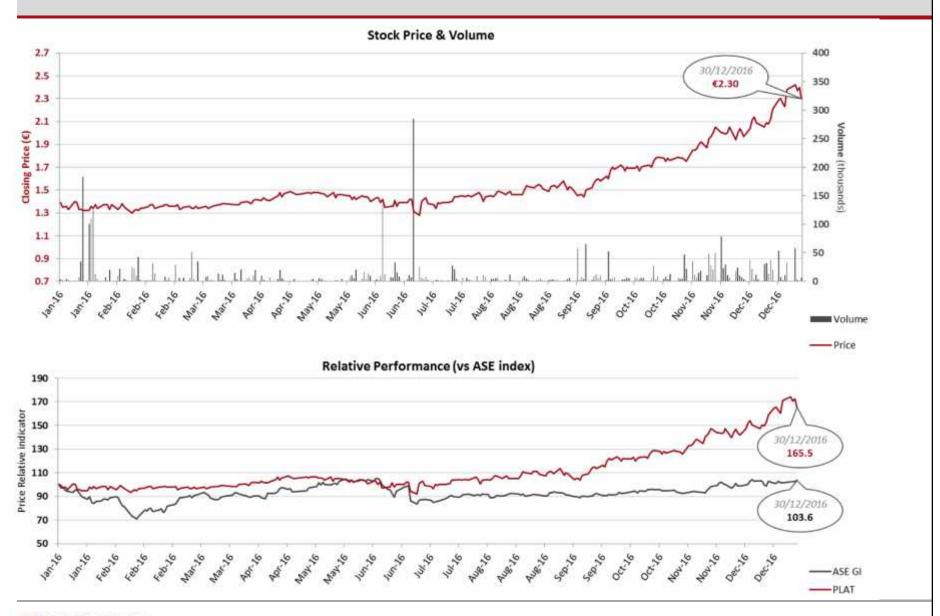
- High investment plan of 2015 2016 resulted in increased Net Debt in 2016.
- Net Debt/EBITDA remains below 2x even though the new investments generated a small portion of their EBITDA in 2016.



## FY 2016 IFRS FINANCIAL RESULTS I EARNINGS PER SHARE

	2016	2015
Earnings Before Taxes	18,327	13,284
Income Tax	4,668	3,263
Minority Interest	275	233
Profit Attributable to Shareholders	13,384	9,788
Adjusted # of Shares	44,022	44,406
EPS (in euro)	0.304	0.2204

#### GROUP FINANCIAL PERFORMANCE I STOCK DATA





## Q1 2017 IFRS FINANCIAL RESULTS | KEY FINANCIAL FIGURES (€ '000)

	Q1 2017	Q1 2016	Δ %
<b>VOLUMES</b> (tons)	29.412	24.942	17.9%
TURNOVER	76.545	70.305	8.9%
GROSS PROFIT	16.765	16.177	3.6%
EBITDA	7.794	7.736	0.7%
EAT & MI	2.147	3.280	34.5%

#### THRACE GROUP I CORPORATE GOVERNANCE

## **BOARD OF DIRECTORS**

Constantinos Chalioris: Chairman & CEO

**Theodosios Kolyvas:** Executive Vice-Chairman

**George Braimis:** Executive Member **Dimitris Malamos:** Executive Member

Vassilis Zairopoulos: Non-Executive Member

Christos Chiatis: Independent Non-Executive Member

Petros Fronistas: Independent Non-Executive Member

Constantinos Gianniris: Independent Non-Executive Member

Ioannis Apostolakos: Independent Non-Executive Member

Nikitas Glykas: Independent Non-Executive Member

**Theodoros Kitsos** Independent Non-Executive Member

## **AUDIT COMMITTEE**

Christos Chiatis: Independent Non-Executive Member,

Chairman of the Committee

Constantinos Gianniris: Independent Non-Executive Board Member Ioannis Apostolakos: Independent Non-Executive Board Member

The Company, in compliance with the provisions and regulations of Law, compiled and applies <u>its own Corporate Governance Code</u>, the text and the content of which are generally available to the website of the Company <u>www.thracegroup.com</u>.



## ALTERNATIVE PERFORMANCE MEASURES (APM) I ESMA

#### Alternative Performance Measures (APM)

During the description of the developments and the performance of the Group, ratios such as the EBIT and the EBITDA are utilized.

- EBIT (The indicator of earnings before the financial and investment activities as well as the taxes)
  - The EBIT serves the better analysis of the Group's operating results and is calculated as follows: Turnover plus other operating income minus the total operating expenses, before the financial and investment activities. The EBIT margin (%) is calculated by dividing the EBIT by the turnover.
- EBITDA (The indicator of operating earnings before the financial and investment activities as well as the depreciation, amortization, impairment and taxes)
  - The EBITDA serves the better analysis of the Group's operating results and is calculated as follows: Turnover plus other operating income minus the total operating expenses before the depreciation of fixed assets, the amortization of grants and the impairments, as well as before the financial and investment activities. The EBITDA margin (%) is calculated by dividing the EBITDA by the turnover.

Ratios	Explanation
Net Bank Debt / Sales	Relation between Bank Debt and Sales
Net Bank Debt / Equity	Relation between Bank Debt and Equity
EV/EBITDA: Value of the Company / Operating Earnings	Current Market Capitalization, plus the Company's Debt, minus its Cash, divided by the
before Financial and Investment Activities, Depreciation,	Operating Earnings before Financial and Investment Activities, Depreciation,
Amortization, Impairments and Taxes	Amortization, Impairments and Taxes
ROCE: Return on Capital Employed	Operating Earnings before Financial and Investment Activities and Taxes minus the Taxes / Total Assets minus Current Liabilities
ROE: Return on Equity	Earnings after Taxes and Minority Rights / Equity attributable to shareholders of the Company
ROIC: Return on Invested Capital	Operating Earnings before Financial and Investment Activities and Taxes minus the Taxes divided by the Invested Capital (Bank Debt + Equity – Cash)
Receivables and Turnover Ratios (in days)	
Average Customer Turnover (days)	[(Customers 2016+ Customers 2015)/2]/Sales 2016*365 days
Average Inventory Turnover (days)	[(Inventory 2016+ Inventory 2015)/2]/Cost of Goods Sold 2016*365 days
Average Suppliers Turnover (days)	[(Suppliers 2016+ Suppliers 2015)/2]/ Cost of Goods Sold 2016*365 days



# SUPPLEMENTARY MATERIAL

Group's **Production Plants** and **Product Range** per Business Unit



#### THRACE GROUP I TECHNICAL FABRICS PRODUCTION PLANTS



Thrace Nonwovens & Geosynthetics S.A.

Xanthi, Greece





**Don & Low Ltd** Forfar, Scotland

Non-wovens plant [Needle punch]

Non-wovens plant [Spun bond]

**Wovens plants** 

Non-wovens plant [Spun bond]

**Wovens plant** 



OGG A SWY XTD

GOOds Innovato

Shaff Finaling

Paragraphic

Finance Crime Sarkity

<u>Products</u>: Polypropylene woven flat and circular fabrics, needlepunched and spunbond nonwoven fabrics, staple fibres, multifilament yarns and tapes, HDPE tape and monofilament nets, polypropylene ropes, webbings, monofilament yarns, vapour control layers, roofing membranes and specialty textile materials

<u>Areas of Applications</u>: Geosynthetics, agri & horticulture, building construction, industrial fabrics, packaging, furniture & bedding, filtration, disposables, medical, workwear.

Markets: Thrace NG exports all over the world, in more than 80 countries

<u>Products</u>: Woven polypropylene, nonwoven polypropylene, nonwoven polypropylene, polypropylene yarns, armordon

<u>Areas of Applications</u>: Floorcoverings, horticulture, medical, furniture & bedding, goesynthetics, industrial textiles, industrial yarns, construction, composites <u>Markets</u>: the products are sold internationally with key markets being Europe and North America.



#### THRACE GROUP I TECHNICAL FABRICS PRODUCTION PLANTS





Thrace Ling Inc. Summerville, SC USA



Lumite Inc. Alto, GA USA



Thrace Eurobent S.A. Xanthi, Greece

### Non-wovens plant [Needle punch]



**Wovens plant** 



**GCL** plant



**Products:** Geosynthetics including Silt Fence. Woven Slit Film, Medium Strength, Monofilaments, Civil Nonwovens, Paving Fabrics, Environmental Nonwovens. Agricultural including Agrotextiles Groundcover and Landscape. Industrial Fabrics including Absorbency

Areas of Applications: Agriculture, Automotive, Construction, Filtration, Furniture & Bedding, Laminates, Packaging

Markets: North America, Mexico, Central and South America

**Products:** Mining/solids separation, waste water treatment, municipal water filtration, pool and spa filtration, swimming pool covers, trampolines, backpacks, protective vests, military gear, footwear, ground cover, shade fabric, greenhouse film, turf reinforcing mats, geo tubes and antiviral screening. Areas of Applications: Horticultural, Industrial, Recreational, Geotextiles and Military

Markets: Key markets are North, Central and South America. Lately increasing presence in China and Australia

**Products**: GCL (Geosynthetic Clay Liner) Areas of Applications: The base and surfaces seals for landfill sites, Canals and storage reservoirs, Tank storage sites, Composting plants, . Biotopes, Tunnel and building seals, Filtering and storage reservoirs, Run-off basins, Roads leading through environmentally sensitive areas **Markets: Mainly** European market and Turkey. Targeting Arabian peninsula, Latin America



#### THRACE GROUP I PACKAGING PRODUCTION PLANTS





Thrace Plastics Pack S.A. Ioannina & Xanthi, Greece





Films plant Garbage bags plant



THRACE PLAST

Thrace Plastics S.A.

Xanthi, Greece

**Products**: Injection Moulded Containers, Thermoformed Cups & Lids, Thermoformed Drinking Cups, Bags in Box, 5 Gal. Polycarbonate Bottles.

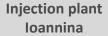
Areas of Applications: Industrial packaging for the Paint/Chemical Industry and Consumer Packaging for the Food industry

Markets: The main market of Thrace Pack has traditionally been South East Europe, but over the past decade it has become a considerable player in Northern and Western Europe. Lately Thrace Pack has expanded its activities towards new markets, such as Africa and the Gulf based areas.

**Products:** PE Bags, FFS film, FIBC liners, Shrink film, Top Cover, Stretch Hood and Shrink Pallet Cover Film.

Areas of Applications: Wide range of packaging solutions for chemicals, animal feed, minerals and foodstuff.

Markets: Mainly in Greece. Through its close collaboration with its subsidiaries. Thrace Plastics Co S.A. has created a solid sales network in Great Britain, while targeting the markets of the rest of Europe.









#### THRACE GROUP I PACKAGING PRODUCTION PLANTS



Thrace Ipoma A.D. Sofia, Bulgaria THRACE greiner packaging



**Thrace Greiner SRL**Sibiu, Romania



**Thermoforming plant** 

**FIBC plant** 

#### **Injection plant**





<u>Products</u>: Rigid packaging (pails, containers), Crates (general purpose, soft drinks and beer), Chairs, Stadium seats, FIBCs, Big Bags.

<u>Areas of Applications</u>: Industrial use; food, chemical and paints production industries; meat, bread and agricultural processing; fertilizers and bulk materials handling etc.

<u>Markets</u>: The main markets of Thrace Ipoma have traditionally been Bulgaria, Eastern Europe and the Balkans, but over the last decade we successfully expanded and sell all over Europe.


<u>Products</u>: Round and oval buckets and lids, with IML finishing. Oval or rectangular containers with IML finishing. Full range of rounds buckets between with offset printing. <u>Areas of Applications</u>: Food Industry (dairy products, ketchup & mustard, ice cream, nutritive bases/substances), Paints industry <u>Markets</u>: The main market of Thrace Greiner Packaging SRL is Romania but the Company is exporting to the wider area of SE Europe.



## **Product Family**

#### **Products**

## **Applications**





**WHERE**: Roads, railways, paving, landfills, mines, river banks, channels, pipe inlet/outlets, construction sites, slopes and shorelines, foundation walls, offshore breakwater construction.

**WHY**: Filtration, separation, erosion control, drainage, leachate collection, methane gas collection functions.









**WHERE**: Stadiums, sports halls, entertainment venues, roofs, walls, timber and steel framed constructions, floor slabs, driveways, precast units, buildings, pools, construction sites, athletic courts, demolition sites, work zones, highways, ski trails, lift lines.

Road Safety Vapor
Nets Control

**WHY**: Vapor control, breathability, reflectability, crack control of concrete, rubbish or debris containment, protection from driving rain and wind, crown safety and control functions.





Concrete

**Fibres** 



**WHERE**: Chemical processing, mining, sugar refining, water filtration, waste water treatment, beverage and pool/spa, vacuum cleaners, respirators, cartridges

**WHY**: Dewater ores, clarify waste water and purify swimming pool and drinking water, air filtration, respirators filters.



## **Product Family**

### **Products**

## **Applications**





WHERE: Greenhouses, gardens, nurseries and landscaped areas, Outdoor storage of straw bales & sugar beets, indoor storage of goods, harvesting, multiple agricultural applications, in anchor & mooring lines for small craft swings, lead ropes and rope ladders, ship docking, trucks, fish farming, fishing.

WHY: Maintain even soil temperatures, Root control, rain, snow, wind, frost and hail protection, minimizing the risk of mould creation, breathability, prevent the growth of weeds, bird and insect protection, shading, Seed experimentation and breeding controlled pollination





**WHERE**: Commercial venues and private gardens, floriculture, small greenhouses, landscaping, tree planting, paving.

**WHY**: Weed growth prevention, erosion control, shading, protection, reparation, reinforcement, anti-freeze.





**WHERE**: Trampoline mats, trampoline safety enclosures, aquatic trampolines and catamaran beds, Outdoor and indoor pools.

WHY: Pool cover is used in conjunction with heavy springs, serving as a cover to keep out the elements during the off season. It also serves as a safety mechanism for protection against accidental falls into the water



## **Product Family**

### **Products**

## **Applications**





Carpet

Backing

Pile Yarns



Backing



**Carpet Warp** - Weft Yarns

WHERE: Tufted Carpets, automotive, residential, contract, Carpet tile backing, Woven carpet production

WHY: primary carpet backing to provide a base cloth to hold the yarn in place. Secondary carpet backing provides further pile-yarn stability and increases stability to the carpet structure, pile yarns for woven and tufted carpets, fibre distribution and shrinkage

Underlay **Substrates** 



**FERNITURE &** BEDDING



Covering Separation



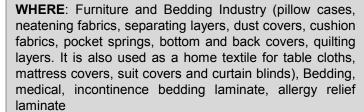
Pocket **Springs** 



**Tablecloth Fabrics** 







WHY: allergy relief bedding, water resistance. antimicrobial or fire-retardant

**ADVANCED FABRICS** 



**Armorweave** 

Bedding Reinforcement



Armordon ®

WHERE: Footwear, protective vests, aircraft and marine seats, backpack straps and backing, helmets and military gear, Ballistics, armour and security panelling, blast protection, personal applications, automotive exterior and interior panelling, luggage, loudspeaker cones, concrete shutterina



## **Product Family**

#### **Products**

## **Applications**





Gowns &

**Drapes** 

Instrument

**Tray Wraps** 



Wipes



Ostomy Bags

WHERE: surgical masks, head covers, surgical coats, aprons, shoe covers, protective overalls and face masks, chemical suits, transport of medical instruments, preventing fluid or blood transfer. base carriers for the wipes industry, Ostomy, Bedding, medical, incontinence bedding laminate, allergy relief laminate

**WHY**: Safety, protection, softness, high tensile strength & elongation, comfort, protects the skin from moisture build up, allergy relief





Car Mats and

Liners

Mattress Protection



Seating



**Fabrics** 



Acoustic Absorbents

**WHERE**: Pull straps, seam reinforcement, seat backs, seat cover construction, car covers, upholstery backing, car mats, boot liners, under body shield

WHY: covering and protecting car seats and in general producing upholstered seats, barrier and/or breathable properties, lightness, durability, sound absorption, safety, comfort, fuel efficiency, Oil, Diesel, Water Repellent, flame resistance











WHERE: Car, bicycle & sail tie straps and webbings, luggage, ratchet & general purpose straps and webbings, high performance stainless steel buckles for automotive and marine applications. Multiple agricultural applications, anchor & mooring lines for small crafts, swings, lead ropes and rope ladders, ship docking, transportation

**WHY**: ARNO patented non-slip steel buckles, strength, resistance to acids and alkalies, easy to splice

## **Product Family**

#### **Products**

## **Applications**





Defense



FIBC Fabrics/ Components



Workwear

filtration

Fibers

WHERE: protect stacks of big-bags and palletized products, Thrace Group tarpaulins can also be used for other protection purposes, Lamination substrate, packaging, composites, automotive. construction. hoses, environmental liners, Airline, composites passenger transport, surgical masks, head covers, surgical coats, aprons, shoe covers, protective overalls and face masks, chemical suits, FIBC manufacturing

WHY: protect packed bulk products from the sun, rain, snow, ice, wind and dirt, stability, strength and reinforcement to products, Absorbency





**Absorbents** 

WHERE: Filtration fabrics, slings, industrial, braided ropes, webbings, sewing, nets, belts, Cable filling, cable identification, Filtration fabrics, slings, braided ropes, webbings, sewing, nets, belts. Woven and tufted carpets for various end-use applications (automotive, residential, contract), Woven carpet production, Sewing, slings, industrial, braid ropes, webbings, nets, belts, filtration, PP Staple Fibres make them suitable for a variety of applications: geotextiles, filtration products, furniture & bedding materials, automotive fabrics and textiles for other industrial uses.

WHY: resistance to acids and alkalies, easy identification of a variety of cabling products, high tenacity, chemical resistance and flexibility, smooth performance during sewing

## **Product Family**

## **Products**

## **Applications**



FIBC / FILLING **SOLUTIONS** 



Reel Bags for auto filling

Optiflow Bags



1 & 2 Loop Bags



4 & 5 Loop Bags



Reel bags, loop bags and automatic filling systems which are developed for automatic (or not) filling lines suitable for a big range of bulk products: fertilisers, fish-feed, seeds, resins, chemicals, powders etc.

#### THRACE GROUP I PACKAGING PRODUCT RANGE AND APPLICATIONS

## **Product Family**

### **Products**

## **Applications**

desserts, dairy products, yellow fats, ice cream, pet food, seafood, salads, sauces, soups, salt, jams, honey Non-food: paints, adhesives, coatings, construction

Dairy products, yellow fats, confectionery, ice cream,

Food: baking ingredients, biscuits, confectionery,





Oval



Rectangular




Containers

INJECTION/BUCKETS/ PAILS/CONTAINERS

materials, fertilisers

jams







Lids Cups

Water and beverages, cold coffee, beer







Crates

Agricultural products, bread, meat

Beer, soft drinks, alcoholic drinks, other bottled drinks/water

#### THRACE GROUP | PACKAGING PRODUCT RANGE AND APPLICATIONS

## **Product Family**

#### **Products**

## **Applications**

Multiple packaging applications: sand bags, coal bags, animal feed bags, log bags, turf bags, grain sacks, timber bags, wood kindling bags, vegetable bags, rubble sacks,

Knitted bags for packaging fruits and vegetables such as

potatoes, onions, cabbages, eggplants, carrots, lemons. Packaging materials as Plastic resins in pellets or

powder-PE, PP, PS, chemical products, sulfur anhydride,

Shrink hood is commonly used as an overwrap on many

bin liners, refuse sacks, pallet liners, box liners.

types of packaging, including boxes and pallets. Stretch Hood and Pallet Hood is mainly used in

phtalic, food, sugar, salt, fertlizers etc.





**Bags** 



PE Knitted

Bags



Bags



**BAGS – FFS FILMS** 

**FFS Films** 







**Shrink Hood** 



Stretch Hood



Shrink Film



Pallet Cover/ Hood

**PALLET COVERING / PACKAGING FILM** 







Dry Bulk Containers L.



Liquid Bulk Containers L.



Cargo **Protection** 

palletisation as it is designed to provide excellent load protection, load stability and load visibility along with good line speed, capital cost and cost per pallet Shrink film is commonly used as an overwrap on many types of packaging, including boxes, cartons and pallets.

The DBCL and LBCL are used for protecting dry or liquid bulk products when transporting and storing them in sea containers

The desiccant products are designed to absorb and neutralize moisture that may accumulate in cargo spaces.

The dunnage bags protect many types of cargos such as pallets, big-bags, boxes and rolls, during transportation in sea containers, trucks, railway wagons, etc.

#### THRACE GROUP I PACKAGING PRODUCT RANGE AND APPLICATIONS

## **Product Family**

### **Products**

## **Applications**





Ideal for multiple agricultural applications. Additionally, they can be used in anchor & mooring lines for small craft swings, lead ropes and rope ladders, ship docking, trucks Strapping of breeder.

Draw tape is suitable for carrying goods or garbages. Open Top are ideal for small kitchens, bathrooms and









**EPS CONTAINERS & TRAYS** 

office bins

#### THRACE GROUP | DISCLAIMER

This material (the "Presentation") has been prepared, issued and presented by Thrace Plastics Co S.A. (the "Company") on the terms set out below for the exclusive and confidential use of the persons to whom it is addressed ("Recipients"), solely for use by the Recipients in the framework of this presentation. The Presentation includes, and is not limited to, the present document, any oral presentation, the question and answer session and any written or oral material discussed or distributed during this presentation.

While the Company has made every attempt to ensure that the information contained in the Presentation has been obtained from reliable sources, the Company is not responsible for any errors or omissions, or for the results obtained from the use of this information. The information contained in the Presentation is provided "as is", it has not been independently verified and no representation or warranty, express or implied, is made as to, and no reliance should be placed on, the fairness, accuracy, completeness, timeliness or correctness of the information or opinions contained herein or of the results obtained from the use of this information. In no event will any of the Company, shareholders or any of their respective affiliates, advisers, representatives, related partnerships, agents or employees shall have any liability whatsoever (in negligence or otherwise) for any decision made or action taken in reliance on the information of this Presentation or for any loss howsoever arising from any use of this Presentation or its content or otherwise arising in connection with this Presentation or for any consequential, special or similar damages, even if advised of the possibility of such damages or losses.

Unless otherwise stated in the Presentation, all financial data contained herein are stated in accordance with International Financial Reporting Standards (IFRS).

The information included in the Presentation may be subject to updating, completion, revision and amendment and such information may change materially. No obligation is undertaken by the Company to provide any additional information or to update or revise or amend or keep current the information contained in the Presentation or to correct any inaccuracies in the Presentation, in light of new information or future events or otherwise. Any opinions expressed in relation thereof are subject to change without notices.

The Presentation (its existence, as well as its content) is confidential and is made available strictly on the basis of such confidentiality undertakings. By attending or reading this presentation, the Recipients agree not to distribute, publish, reproduce (in whole or in part) or disclose or in any way whatsoever use the information contained in the Presentation and/or any other information made available by the Company in connection to the Presentation to any other person (legal individual or entity), except as expressly permitted and authorized by the Company.

The Presentation does not contain all the information that may be important to investors. An investment in the Company involves risk and several factors could cause the actual results, performance or achievements of the Company to be materially different from any future results, performance or achievements that may be expressed or implied by statements and information in this Presentation, including but not limited to the following: the uncertainty of the national and global economy; economic conditions generally and the Company's sectors specifically; competition from other companies. Should one or more of these risks materialize or should underlying assumptions on which the Presentation was based prove incorrect, actual results may vary materially from those described herein and investors may be subject to losses or damages, for which the Company does not in any event assume any liability.

The Presentation does not constitute or form part of, and should not be construed as, an offer or invitation or inducement to purchase or subscribe for any shares and neither it or any part of it shall form the basis of, or be relied upon in connection with, any contract or commitment whatsoever. This Presentation does not constitute either advice or a recommendation regarding any securities in the United States or any other jurisdiction.

The contents of the Presentation are not to be construed as legal, business, investment or tax advice. The Recipients should consult with their own legal, business, investment and tax advisers as to legal business, investment and tax advice. By attending or reading the Presentation, the Recipients acknowledge that they will be solely responsible for their own assessment of the market and the market position of the Company and that they will conduct their own analysis and be solely responsible for forming their own view of the potential future performance of the Company's business.

Neither this presentation nor any part or copy thereof may be published or transmitted or distributed, directly, in the United States, Australia, Canada or Japan or to U.S. Persons [within the meaning of Regulation S under the U.S. Securities Act of 1933, as amended (the "Securities Act")] or to any resident thereof .

Any failure to comply with these restrictions may constitute a violation of United States, Australian, Canadian or Japanese securities laws. The distribution of this Presentation in other jurisdictions may be restricted by law and persons possessing this Presentation should inform themselves about, and observe, any such restrictions.

The Company's securities have not been and will not be registered under the Securities Act and may not be offered or sold in the United States nor in the above jurisdictions.

The Recipients of this Presentation should not use the information in this Presentation in any way which could constitute "market abuse" (as defined by E.U. directives, regulations and other acts ).

#### FORWARD LOOKING STATEMENTS

This Presentation contains illustrative returns, projections, estimates and beliefs and similar information (the "forward-looking statements"), based on current beliefs and expectations about future events. Forward-looking statements reflect the Company's current views with respect to future events and financial performance and may include statements concerning plans, objectives, goals, strategies, future events or performance, and underlying assumptions and other statements, which are other than statements of historical facts, and are, therefore, subject to certain risks and uncertainties regarding the operations, financial condition, liquidity etc. of the Company.

The forward-looking statements in the Presentation are based upon various assumptions, many of which are based, in turn, upon further assumptions, including without limitation, management's examination of historical operating trends, data contained in our records and other data available from third parties.

Although the Company believes the expectations reflected in such forward-looking statements are based on assumptions that were reasonable when made, because these assumptions are inherently subject to significant uncertainties and contingencies which are difficult or impossible to predict and are beyond the control of the Company, the latter cannot assure that its expectations, beliefs or projections will be attained, achieved or

The forward-looking statements are made as of the date of the Presentation, and the Company undertakes no obligation to update or revise or amend or keep current any forward-looking statement or to correct any inaccuracies in the Presentation, in light of new information or future events or otherwise.

By attending or reading this presentation, the Recipients agree to be bound by each and every foregoing limitation.



# **Contacts Investors Relations** Ioanna Karathanassi ikarathanasi@thraceplastics.gr +30 210 9875081 **Group CFO** Dimitris Malamos dmalamos@thraceplastics.gr +30 210 9875016 THRACE GROUP www.thracegroup.com A WORLD OF MATERIALS & SOLUTIONS